Solar One – A Proposal for The First Crewed Interstellar Spacecraft

Alberto Caballero¹

Abstract

In this paper it is presented the concept and design of a beam-powered propulsion system that could become the first manned interstellar spaceship. Light-sail spacecrafts such as the so-called StarChips from the Starshot project have already been designed, but this type of spaceship might not be the best option to explore exoplanets in detail. Solar one would be a manned spaceship that would integrate three existing or near-term technologies, namely: the US Navy CFR fusion reactor, a larger version of NASA's Sunjammer light sail, and a continuous-wave version of the Teramobile laser system. With a mile-long light sail, Solar One could accelerate at almost 1 g and reach 30% the speed of light, arriving at the Alpha Centauri system in around 15 years.

1. INTRODUCTION

Several light-sail spacecrafts have already been tested. Some examples are LightSail 1 and LightSail 2, from the Planetary Society. However, these light-sails are propelled by sun light, and the solar radiation pressure is very small (just 6.7 Newtons per gigawatt, which equals to 9 Newtons/km2 or 1,400 watts/m2 at 1 AU). Lasers can provide radiation pressures much higher than the Sun.

Previous experiments with directed-energy weapons have proved successful. The Boeing YAL-1, a spacecraft equipped with a Kilowatt-laser, was able to deliver a power density over 100 watts/cm2 at a distance of 1 km (US Air Power, 2008).

In 2016, scientists announced the first design for a beam-powered spacecraft that could reach speeds of 0.2c. The project, called StarShot, entailed the idea of sending 1,000 nanocrafts with light sails attached that would be powered by a 100 GW laser array. As of today, the concept is still considered to be the best option for unmanned interstellar travel. Potentially habitable exoplanets such as Proxima b could be reached in only 20 years.

However, the idea is to send the Starshot nanocrafts 1 AU away from Proxima b. This

distance would be enough to photograph the exoplanet, but perhaps not sufficient to notice the presence of a possible intelligent civilization less advanced than humanity. For this reason, and to better study the exoplanet, a manned interstellar spaceship becomes necessary.

The proposal more similar to Solar One was presented by Robert Forward in 1984. Forward proposed a 64-ton payload sail surrounded by a 644-ton decelerator sail and launched by a 7.2-Terawatt laser system to reach 21% the speed of light. As the spacecraft approaches Alpha Centauri, another 26-TW laser is pointed towards a 1000-km Fresnel lens that focuses the light into the sail of the spaceship.

2. CONCEPT

Solar One is a design for a manned spaceship that would be powered by beamed and photon propulsion. The name 'Solar One' has been chosen to better represent our civilization: the term 'Solar' refers to the solar system and the term 'One' refers to the first design of a possible fleet of future spaceships. Three are the technologies that would be used: the US Navy CFR nuclear fusion reactor, a slightly larger version of the NASA's Sunjammer

¹ Coordinator of the Habitable Exoplanet Hunting Project.

light sail, and a Terawatt-mobile laser called Teramobile.

Firstly, the US Navy CFR (Compact Fusion Reactor) is a mobile unit that can provide one Terawatt of power (Forbes, 2019). The weight of similar CFR units has been estimated to be around 200 tons, but Solar One would need 150 Terawatt-reactors. To minimize weight, the use of a Petawatt reactor would be ideal. The units would probably have to be assembled in orbit due to their size.

Solar One would also carry 25 Terawatt reactors on board to power the laser system needed for deceleration. The size of each of them would have to be reduced to around 2 tons per unit.

Antimatter would be a better source of energy for the laser. Only 10 milligrams of antimatter could yield power densities in the Terawatt order. To produce the antimatter needed, an engine such as the VARIES Mk 1 could generate Schwinger antiparticle pairs directly from the vacuum (Next Big Future, 2012). The matterantimatter GeV gamma ray laser proposed by Winterberg in 2012 could also be used.

Secondly, the Sunjammer light sail is a proposed NASA sail with a size of 38 x 38 m (1,444 m²) (NASA, 2017). Solar One would need a 1.6 km by 1.6 km light-sail.

Finally, Teramobile is a 10-ton portable 5-Terawatt laser currently funded by the French National Research Agency (Wille, 2002). Solar One would need 30 of these Terawatt lasers to achieve 57 MW/m2, although a Petawatt laser would be ideal. It is important to bear in mind that current high-energy lasers are usually designed to emit short pulses. A continuous-wave laser would be necessary for Solar One. The system would probably have to be assembled in orbit due to its size.

Solar One would also have a 25-TW laser system at the front of the cockpit in order to decelerate at destination.


If a 500-mm laser is placed at 586 m from the light sail, and with a divergence of around 177º, an irradiance of 57 MW/m2 is theoretically achievable.

Irradiance Calculator		
Beam diameter at aperture:	500 mm	
Divergence:	3100 mrad	
Distance to audience:	586 m	
Laser power:	150000(mW	
Diameter at audience:	1817100.0 mm	
Minimum diameter (> 7mm):	1817100.0 mm	
Beam area:	2593268818623.4 mm ²	
Irradiance:	5784205.6 mW/cm ²	
Figure 1 – Power density	/	

Source: Kvant Lasers

Due to the square inverse law, as the spacecraft moves away from the laser, the power density reduces. To maintain the same power density all the time, it would be necessary to incorporate in the laser system an automatic parabolic mirror that would gradually increase its diameter in order to reduce the divergence of the beam (from 3,100 mrad at 586 meters to 25 x 10⁻¹¹ mrad at 0.76 light years. The mirror could be formed by several small mirrors, each of them with a specific orientation every time. The reflected light would be sent to a secondary parabolic or hyperbolic mirror that would also gradually change its form in order to give the divergence needed at any given moment. Another possibility would be to use parabolic mirrors such as the one of the DE-STAR laser, but instead of being fixed, they would gradually change their orientation in order to change the divergence of the beam.

Irradiance Calculator



Source: Kvant Lasers

The idea behind Solar One is to combine the three projects. A 4-crew spaceship with a total mass of around 100 tons (50 tons from the reactors, 50 tons from the laser system, and 10 tons from the light sail, structure, equipment and crew) could be powered by a 1,600 meters-long light sail and achieve the speed of 0.3c with a constant acceleration and deceleration during approximately the first 100 days of the trip.²

F = 972,800 newtons

F* = force (newtons) P*= power (watts / m2) A*= surface area of light sail (m2) c* = speed of light

The acceleration obtained would around 1 g:

a = F/M

a* = acceleration (m/s2) M = mass (kg)

And it would take around 100 days to reach 0.3 c:

t = v / a

89 million m/s* = 0.3 c

For the deceleration, considering that photons have a thrust to power ratio of 3.34×10^{-9} newtons per watt, the laser system would provide the following opposite force:

F = 25,6 x 10¹² watts x 3.34 x 10⁻⁹ = 85,504 N

The acceleration obtained during deceleration would around 0.1 g:

a = F/M

a = 85,504 / 100,000

 $a = 0.85 \text{ m/s2} \approx 0.1 \text{ g}$

And it would take around 3.3 years to stop the spacecraft:

t = v / a

t = 89,994,000* / 0.85

t = 105,875,294 sec = 3.3 years

At the speed of 0.3 c, the crew would arrive to the Alpha Centauri system in slightly more than 15 years. All the necessary measures would be taken in order to enable the crew to withstand the lack of gravity during such a long trip.

Average speed = $0.23^* \cdot 0.15^* + 0.77^* \cdot 0.3^* = 0.2655 c$

0.23* = approx. % trip time during acceleration and deceleration

0.15* = average speed during acceleration and deceleration

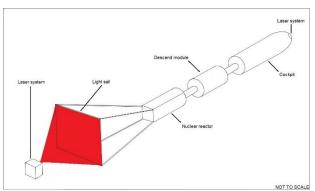
0.77* = approx. % trip time with constant speed 0.3* = cruise speed

² A 4-crew spacecraft is expected to have a mass of 10 tons (Manned Spacecraft Design Principles, Pasquale M Sforza).

Duration of the trip to Alpha Cen = Distance / Average speed = 4.37 / 0.2655 ≈ 16 years

3. DESIGN

The spaceship would be composed of the following main elements: a laser system, a light sail, a nuclear micro-reactor, a descend module and a cockpit protected from space radiation. An extra amount of light sail would be ideal in case of damage caused by micro-meteorites. To reduce damage and



drag, the light sail would be rolled when the spaceship is neither accelerating nor decelerating, that is, 80% of the time.

Figure 3 – Solar One

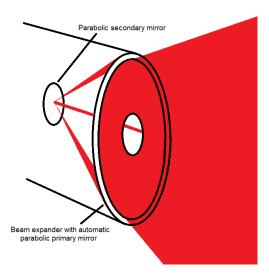


Figure 4 – Acceleration laser

Once the destination is reached, the crew could orbit the exoplanet, take images and send a robot to the surface. If the air turns out to be breathable, the crew could choose

to land in order to personally explore the exoplanet.

4. CHALLENGES

Engineers would likely face several challenges while building Solar One. One of them would be to make a laser able to produce a high-energy continuous wave with the smallest possible energy loss. Forward's proposal (1984) implied an energy loss of 11%. The ideal would be to reduce it to a value closer to zero. Another obstacle would be to reduce the weight of the small nuclear reactors to that of a car. Other challenges would be to protect the reactor module and the light sail from micro-asteroid impacts. Potential nuclear failures include neutron radiation damage and tritium release. The module containing the nuclear micro-reactor would have a protective coating thicker than the rest of the spaceship. The cockpit could also be equipped with an emergency propulsion system such as an ion thruster in case there is a nuclear failure and the crew has to separate from the spaceship. However, this additional system would probably increase the budget and there is also a low chance of survival if the failure occurs outside the solar system.

5. CONCLUSIONS

In this paper it has been analysed the possibility of building a manned interstellar spaceship with a light sail propelled by an external laser system in space. To decelerate, the spacecraft would use an onboard laser system that would receive the necessary electricity from small nuclear fusion reactors. Small modular reactors such as the US Navy CFR already exist, large light sails such as Sunjammer have already been built, and portable Terawatt-class lasers such as Teramobile have proved successful. Nuclear fusion is the most nearterm technology that could be used to power the laser system of Solar One. However, research on antimatter propulsion is advancing at a rapid rate. If scientists are able to produce more antimatter than the energy used to generate it, this would be the best way to power the laser system of Solar One.

REFERENCES

Bae (2008) 'Photonic Laser Propulsion: Proof-of-Concept Demonstration'. Link: https://arc.aiaa.org/doi/10.2514/1.32284

Forbes (2019) 'A Breakthrough In American Energy Dominance? U.S. Navy Patents Compact Fusion Reactor'. Link: https://www.forbes.com/sites/arielcohen/ 2019/10/30/a-breakthrough-in-americanenergy-dominance-us-navy-patentscompact-fusion-reactor/#77af61c81070

How Stuff Works. 'How Solar Sail Technology Works.' Link: https://science.howstuffworks.com/solarsa il2.htm

IdahoNationalLaboratory(2018)'Preliminary Assessment of Two AlternativeCoreDesignConcepts for the SpecialPurposeReactor'.Link:https://www.osti.gov/servlets/purl/1413987

Kvantlasers (2020) 'Laser Calculator'. Link: <u>https://www.kvantlasers.sk/pages/laser-</u> <u>calculator</u>

Los Alamos National Laboratory (2019) 'Megapower'. Link: https://www.lanl.gov/discover/publication s/1663/2019-february/_assets/docs/1663-33-Megapower.pdf

NASA (2017) 'Solar Sail Demonstrator ('Sunjammer'). Link: https://www.nasa.gov/mission_pages/tdm /solarsail/index.html

Nextbigfuture (2018) 'Russia claims 100 times smaller nuclear reactor than submarine reactors but with more power.' Link:

www.nextbigfuture.com/2018/03/russia-

claims-100-times-smaller-nuclear-reactorthan-submarine-reactors-but-with-morepower.html

Next Big Future (2012) 'Vacuum to Antimatter-Rocket Interstellar Explorer System (VARIES): A Proposed Program for an Interstellar Rendezvous and Return Architecture'. Link: https://www.nextbigfuture.com/2012/07/ vacuum-to-antimatter-rocket.html

Pasquale M Sforza (2016) 'Manned Spacecraft Design Principles.'

Rene Heller (2016) 'Deceleration of highvelocity interstellar photon sails into bound orbits at

αcentauri.'Link:https://arxiv.org/pdf/1701.08803v1.pdf

RobertForward(1984)'RoundtripInterstellarTravelUsingLaser-PushedLightsails'.Link:https://pdfs.semanticscholar.org/25b2/b991317510116fca1e642b3f364338c7983a.pdf

Space.com (2013) 'World's Largest Solar Sail to Launch in November 2014'. Link: <u>www.space.com/21556-sunjammer-solar-</u> <u>sail-launch-2014.html</u>

The Drive (2001) 'The U.S. Military Wants Tiny Road Mobile Nuclear Reactors That Can Fit In A C-17.' Link: <u>www.thedrive.com/thewar-zone/26152/the-u-s-military-wantstiny-road-mobile-nuclear-reactors-thatcan-fit-in-a-c-17</u>

The Guardian (2008) 'Mini nuclear plants to power 20,000 homes'. Link: www.theguardian.com/environment/2008 /nov/09/miniature-nuclear-reactors-losalamos

University of Alaska-Fairbanks. 'Physics The physics behind solar sails.' Link: http://ffden-

2.phys.uaf.edu/webproj/212_spring_2015/ Robert_Miller/physics.html

US Air Power (2008) 'High Energy Laser Directed Energy Weapons'. Link: http://www.ausairpower.net/APA-DEW-HEL-Analysis.html

Wille H. (2002) Teramobile: A mobile femtosecond-terawatt laser and detection system. Link: http://www.teramobile.org/publications/A P01224.pdf

Wired (2008) 'What's Inside Darpa's \$21Million 'Liquid' Laser?' Link:www.wired.com/2008/12/darpas-21m-for/

Winterberg F. (2012) 'Matter-Antimatter GeV Gamma Ray Laser Rocket Propulsion'. Link:

https://vixra.org/pdf/1201.0026v1.pdf

Young Bae (2012) 'Prospective of photon propulsion for interstellar flight'. Link: <u>https://cyberleninka.org/article/n/314734</u>